Information Platform User Registration Guide (For Corporate Members)

MarkLines Co., Ltd. Sanno Park Tower 14F, Nagata-cho 2-11-1, Chiyoda-ku, Tokyo 106-6114 Japan

TEL:+81-3-4241-3907 / FAX: +81-3-4241-3900

E-mail: info@marklines.com/en/
URL: www.marklines.com/en/



1. Preface

This guide describes the procedures for issuing an individual Member ID and how to log in to MarkLines. To issue an individual Member ID, it is required that you have a Corporate ID and Password. Please make sure you have one in advance.

The account holder in your company keeps the Corporate ID and Password. If you are unsure about your Corporate ID and Password please consult the main account holder at your company.

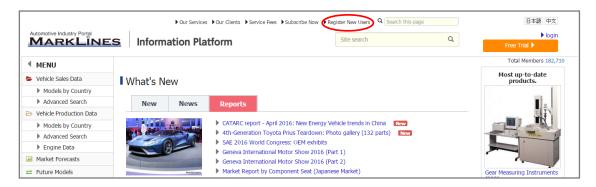
Two kinds of IDs

Corporate ID	This ID is necessary when issuing a Member ID and Password. The
	main account holder keeps this information.
Corporate Password	This password is necessary when issuing a Member ID and
	Password. The main account holder keeps this information.
Member ID	This ID will be created for each individual User in your company as
	log in information to our website.
Member Password	This password will be created for each individual User in your
	company as log in information to our website.

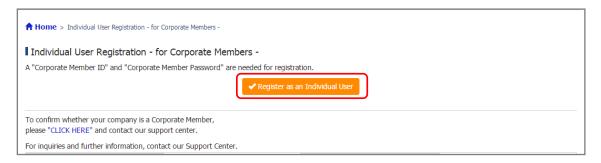
^{*}If you do not know the account holder in your company, please contact the MarkLines Customer Support.

2. User Registration

1) Click on "Register New Users" shown at the upper right of the MarkLines Information Platform (www.marklines.com/en/) website.



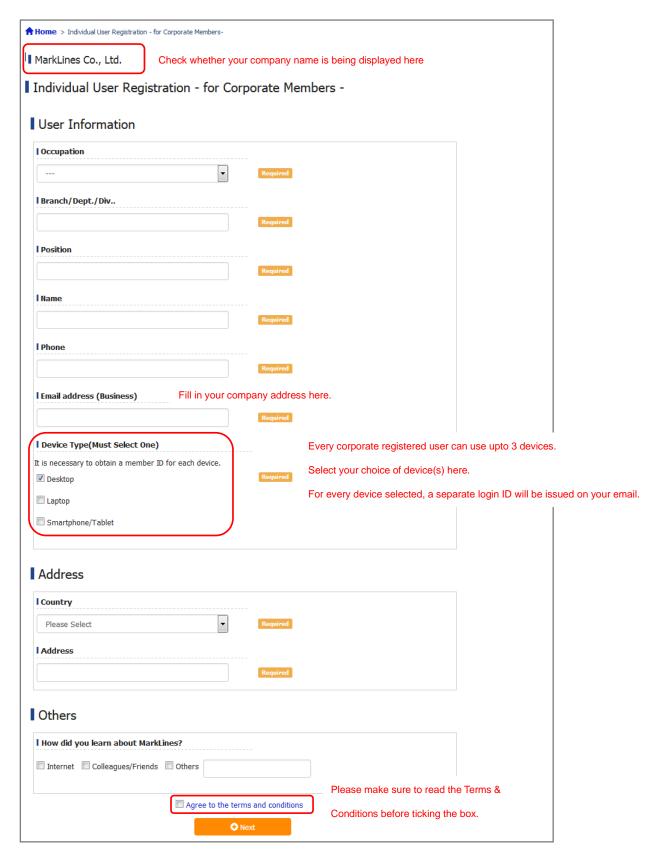
2) Click on "Register as an Individual User".



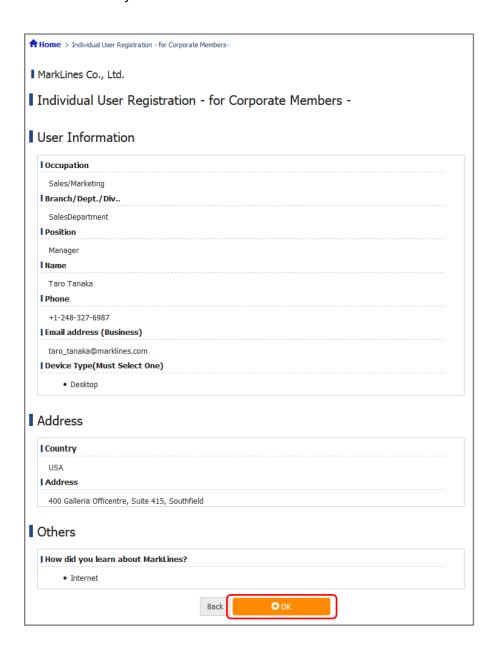
- 3) Enter the Corporate ID and Password, and then click "OK".
 - *"Corporate ID" and "Corporate Password" are case sensitive.



- 4) You will arrive at the User Registration screen. Fill in the necessary fields and click "next" after checking the box to agree to the Terms and Conditions.
 - *Please use your company's address, phone number and e-mail address



5) Make sure your information is entered correctly on the confirmation screen. To revise the information, click "Back" and correct the fields necessary. Click "OK" when you are finished.



6) The User Registration is complete, when the page shown below is displayed. Your Member ID and Password will be sent to your e-mail address, along with the procedure to log in for the first time. This log in procedure is only required for your first log-in to MarkLines.



※After you logged in for the first time you will remain logged in on the device you used.



3. FAQ

Please refer to the "Help & Guide" section on the page below to solve errors or problems that might occur.

https://www.marklines.com/en/setting

If you cannot find a solution to your problem please contact our Customer Support.

MarkLines Customer Support:

Japan:

E-Mail: info@marklines.com

TEL: +81-3-4241-3907

USA:

E-Mail: infous@marklines.com

TEL: +1-248-327-6987

China:

E-Mail: infoshanghai@marklines.com

TEL: +86-21-6212-6562

Thailand:

E-Mail: infothai@marklines.com

TEL: +66-2-665-2840

Germany:

E-Mail: infoeuro@marklines.com

TEL: +49-69-904-3870-0